#### Mrz 2022

## Phototransistor

CREATIVE GMBH LED

18°

## CSR68541PDK

- \* 4.8mm Phototransistor with seperate Base for general purpose
- \* Mountable in row with 5mm distance
- \* Small Response Angle of typ. 18 degree
- \* Daylight filtered black housing optimized for LED with 855nm - 870nm
- \* Mechanical matched with CQR65 LED-serie
- \* SMT-Version CSS68541PDK mountable in row with 5mm distance
- \* Current Gain selected



#### Optical and Electrical Characteristics @Tambient =25°C

•					×	
Symbol	Parameter	MIN	Тур <	MAX	UNIT	Test conditions
I <sub>Light</sub>	Collector Light Current	7,5	9,8		μA	Ee = 0,5mW/cm² @940nm ; Vr=10V
I <sub>CEO</sub>	Collector Dark Current			70	nA	Ee = 0 mW/cm² ; Vr=10V
V (BR)CEO	Collector Emitter Breakdown Voltage	30	2	~	V	Ic = 100 μA ; Ib = 0
V (BR)ECO	Emitter Collector Breakdown Voltage	5	$\langle \langle \rangle \rangle$		V	le = 100 μA ; lb = 0
V <sub>CEsat</sub>	Collector-Emitter Saturation Voltage		0,3		V	lb = 100µA lc = 2mA
$\lambda_{\text{peak}}$	Wavelength of Peak Sensitivity	855	860	880	nm	max. sensitivity
λ <sub>0,5</sub>	Range of Spectral Bandwidth	700		1100	nm	I = 10%, typical
t <sub>f</sub>	Fall Time		15		μS	Vce = 5V ; lc = 1mA ; RL = 1K $\Omega$
t <sub>r</sub>	Rise Time		15		μS	Vce = 5V ; lc = 1mA ; RL = 1KΩ
А	Active Array		0,145		mm²	
ß	Current Gain	1000		1800		Vce = 5 V ; Ic = 2mA
2Φ <sub>0,5</sub>	Full Response Angle		18		deg.	ΦE = 50%
T Operating	Operating Temperature	-30		85	°C	
T <sub>Storage</sub>	Storage Temperature	-30		100	°C	
T <sub>Soldering</sub>	Soldering Temperature			260	°C	Iron Soldering; 5mm from case @ max 5 sec.
R thJA	Thermal Resistance		450		K/W	
P tot	Total Power Dissipation			50	mW	Tamb 25°C

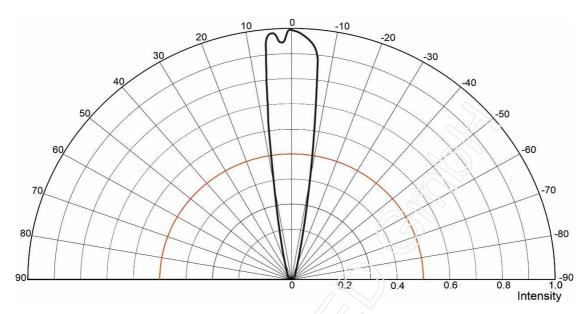
#### **Order informations:**

CSR68541PDK CSR68541PDK-TC CSR68541PDK-TR Bulk (1000 pcs/Bag) Bended according to customer specifications (on request) Tape & Reel (1000 pcs./Reel) on request

CREATIVE LED GMBH reserves the right to make changes at any time in order to improve design and to supply the best product possible, contact us for latest device specification sheets before using.

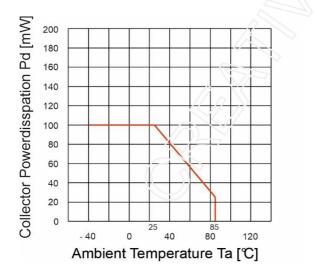
#### **Relative Radiation Sensitivity**

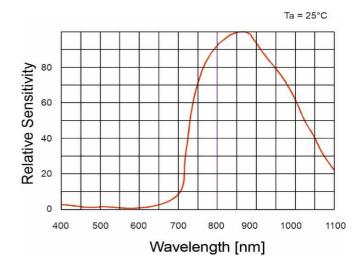
@ T<sub>ambient</sub> = 25°C



### Collector Powerdisspation vs. Ambient Temperature

# Relative Sensitivity vs. Wavelength

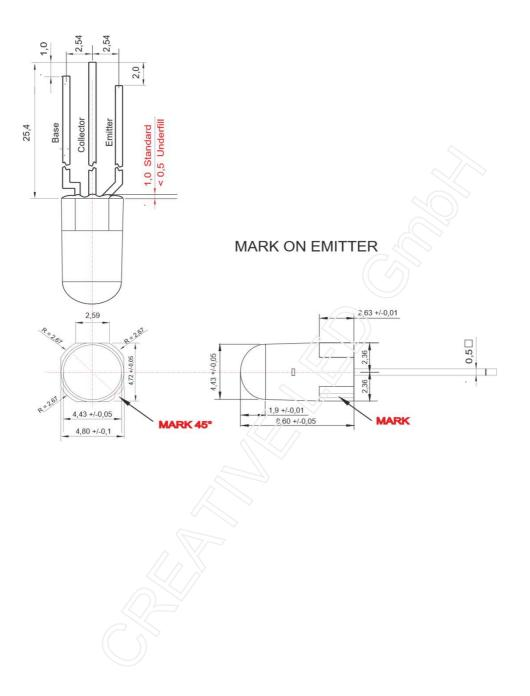




#### Pls. Contact us for more technical detail information !

CREATIVE LED GMBH reserves the right to make changes at any time in order to improve design and to supply the best product possible, contact us for latest device specification sheets before using.

## **Mechanical Drawing**



CREATIVE LED GMBH reserves the right to make changes at any time in order to improve design and to supply the best product possible, contact us for latest device specification sheets before using.